
TEMPLE UNIVERSITY CATERING EXCEPTION SYSTEM TUTORIAL



TUTORIAL TOPICS

(CLICK ON EACH CATEGORY TO GO DIRECTLY TO THE TOPIC)

Log In

Creating a Catering Exception Request

Pending Requests Review

Completed Requests Review

Adding an Outside Caterer

Completed Request Downloads and Cloning

Frequently Asked Questions

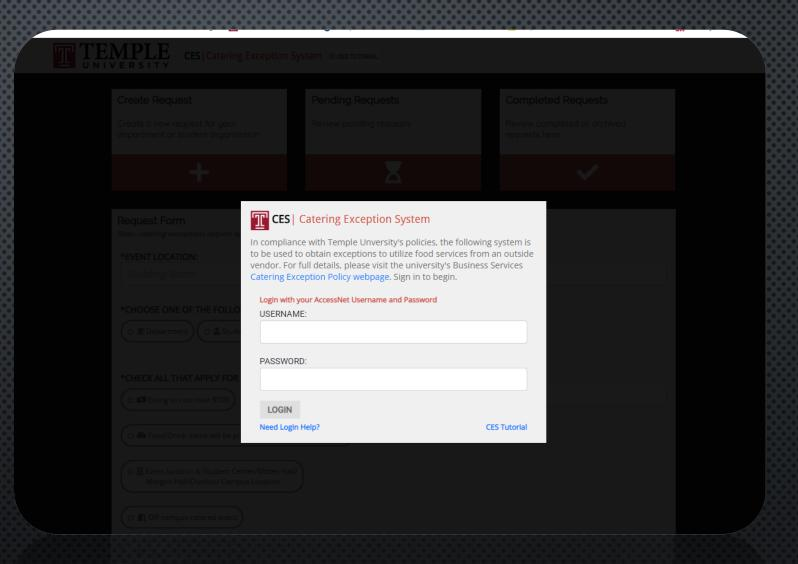
Contact Information



LOG IN

- GO TO: https://prd-challenger.erp.temple.edu/flncc/ces/
- Log In with Your Temple University Username and Password

FOR BEST RESULTS, USE THE GOOGLE CHROME WEB BROWSER

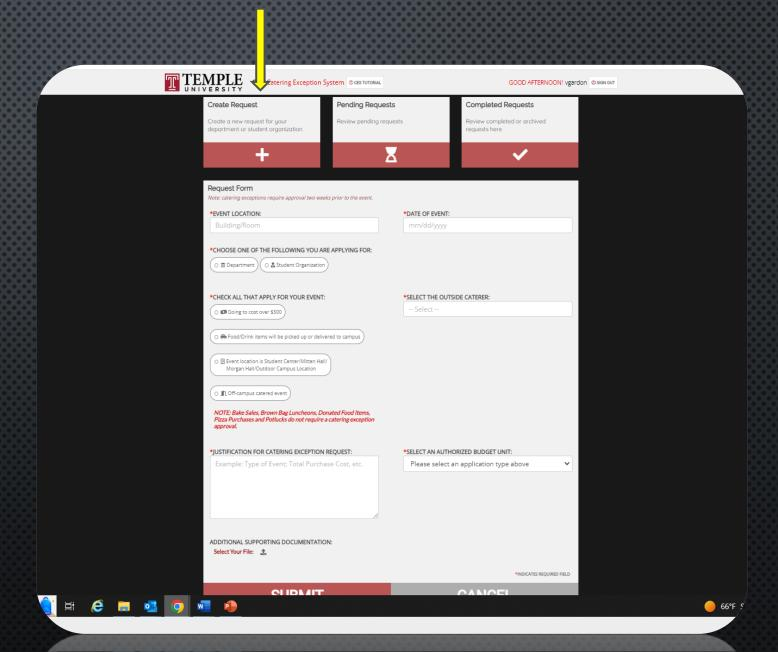




CREATING A CATERING EXCEPTION REQUEST

THE HOME PAGE SHOWS ALL AVAILABLE SYSTEM FUNCTIONS

SELECT "CREATE REQUEST" TO BEGIN A NEW EXCEPTION REQUEST FORM



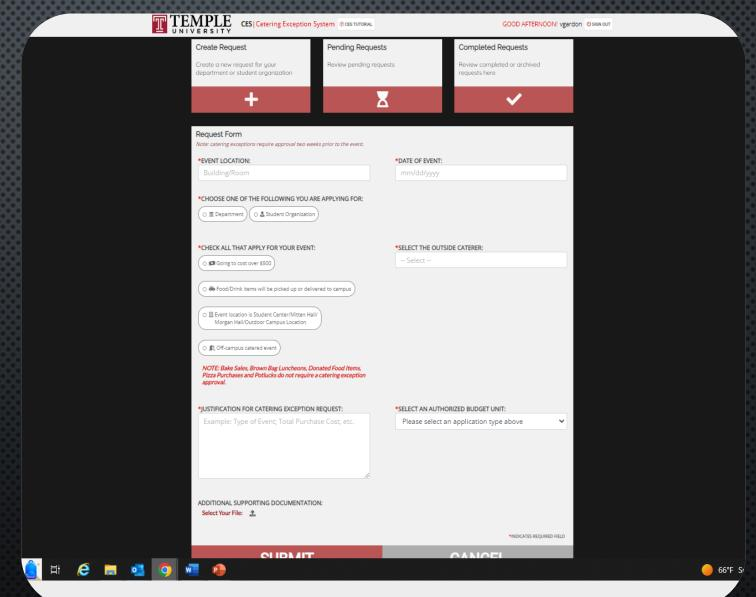


CREATING A CATERING EXCEPTION REQUEST

 INCLUDE ALL PERTINENT EVENT DETAILS (I.E. - EVENT DATE AND LOCATION)

NOTE: YOU CANNOT SELECT MULTIPLE DATES ON A SINGLE REQUEST FORM. YOU MUST SUBMIT EACH EVENT INDIVIDUALLY THROUGH THE "CLONE REQUEST" OPTION (KEEP READING!)

- SELECT ALL EXCEPTION SCENARIOS APPLICABLE TO YOUR EVENT; ALL CHOICES ARE OPTIONAL
- SELECT YOUR OUTSIDE CATERER FROM THE DROP-DOWN BOX. IF YOUR CATERER IS NOT AN OPTION, YOU CAN ADD A NEW CATERER BY SELECTING "ADD A NEW OUTSIDE CATERER" FROM THE DROP-DOWN BOX
- Include a justification/reason for your exception request
- SELECT YOUR AUTHORIZED BUDGET UNIT/REQUEST APPROVER FROM THE DROP-DOWN BOX. APPROVER OPTIONS ARE POPULATED BASED ON YOUR USER/PASSWORD
- SELECT "SUBMIT" TO FORWARD THE REQUEST TO YOUR APPROVER. SELECT "CANCEL" TO CANCEL THE REQUEST



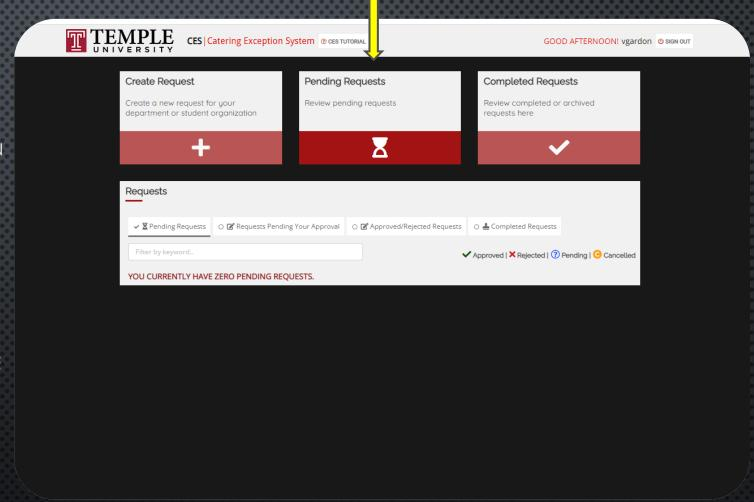


PENDING REQUESTS REVIEW

- THE INITIATOR AND ALL APPROVERS WILL RECEIVE EMAIL NOTIFICATIONS AT EACH STAGE OF REVIEW/APPROVAL
- ONCE SUBMITTED, YOUR REQUEST CAN BE VIEWED IN THE "PENDING REQUESTS" WINDOW
- YOU CAN ALSO VIEW A SUMMARY OF EVENT DETAILS, INCLUDING WHERE THE REQUEST IS IN THE APPROVAL PROCESS
- APPROVERS MAY SEE ADDITIONAL TABS IF THERE ARE REQUESTS PENDING REVIEW OR APPROVAL.

 APPROVERS WILL ALSO SEE ALL

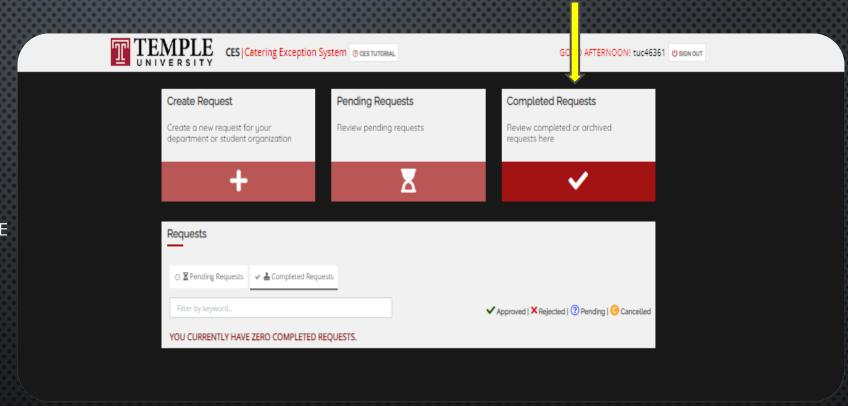
 APPROVED/REJECTED REQUESTS THEY HAVE REVIEWED





COMPLETED REQUESTS REVIEW

- THE "COMPLETED REQUESTS" WINDOW SHOWS ALL COMPLETED AND ARCHIVED REQUESTS
- THE COMPLETED REQUESTS ARE ALSO VIEWABLE BY CLICKING ON THE "COMPLETED REQUESTS TAB"

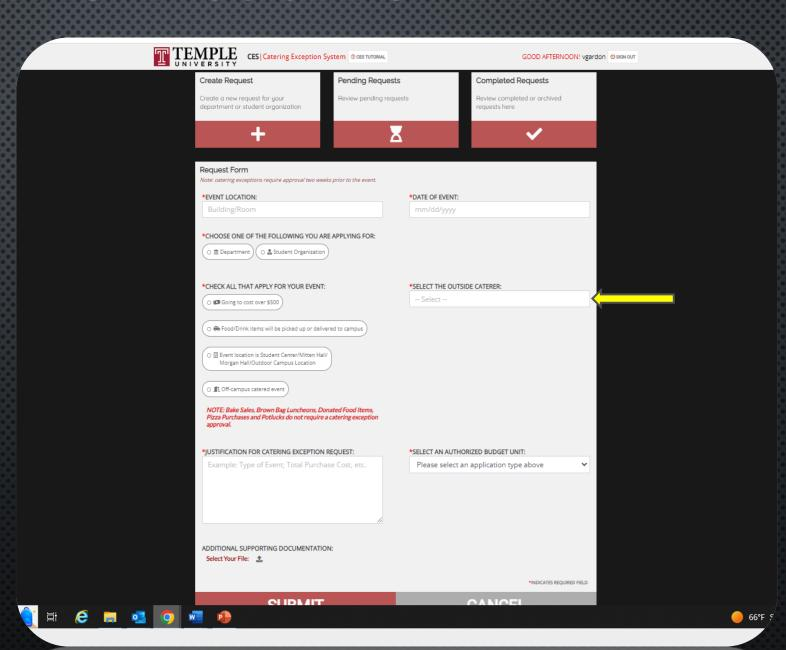




ADDING AN OUTSIDE CATERER

- New outside caterers can be added by selecting "add a new outside caterer" from the dropdown box
- ENTER YOUR CATERER'S NAME,
 CONTACT INFORMATION, AND UPLOAD
 THEIR CERTIFICATE OF LIABILITY
 INSURANCE FORM (COI). PLEASE
 OBTAIN THE COI DIRECTLY FROM YOUR
 CHOSEN CATERER
- YOU MUST COMPLETE THE ENTIRE FORM AND SELECT "SUBMIT" TO INCLUDE THE NEW CATERER INFORMATION AS A PART OF YOUR REQUEST

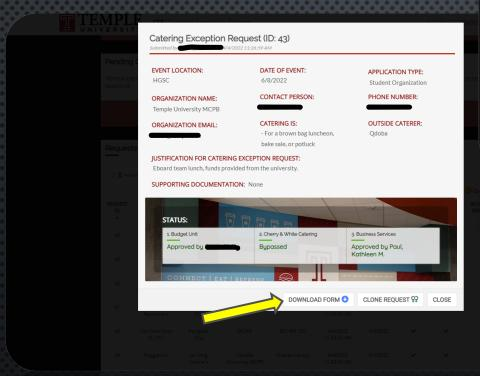


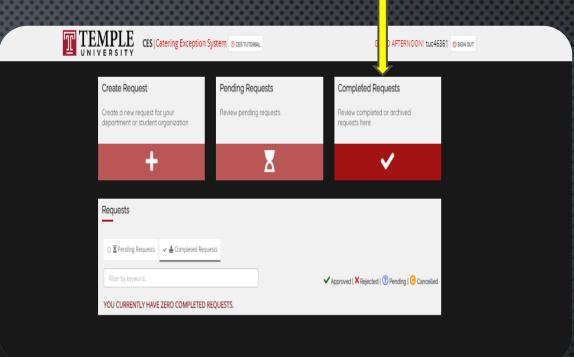


COMPLETED REQUEST DOWNLOADS AND CLONING

TO DOWNLOAD YOUR APPROVED REQUEST FORM, CLICK ON THE "COMPLETED REQUESTS" WINDOW

- SELECT YOUR
 REQUEST AND
 CLICK
 "DOWNLOAD
 FORM"
- THE COMPLETED
 FORM WILL
 DOWNLOAD
 INTO A WORD
 DOCUMENT FOR
 YOUR RECORDS







COMPLETED REQUEST DOWNLOADS AND CLONING

GOOD AFTERNOON! vgardor

MULTI-DATE EVENT REQUESTS <u>CANNOT</u> BE COMPLETED IN A SINGLE FORM. YOU MUST SUBMIT EACH EVENT SEPARATELY. TO DO SO, CLICK "CLONE REQUEST" TO AUTO-POPULATE A NEW FORM WITH THE SAME INFORMATION FROM YOUR PREVIOUSLY APPROVED/COMPLETED REQUEST.

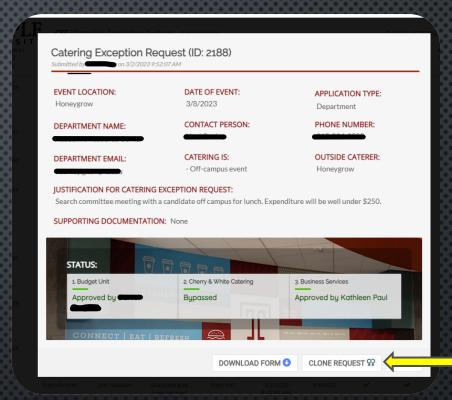
*DATE OF EVENT: *EVENT LOCATION: EVENT LOCATION *CHOOSE ONE OF THE FOLLOWING YOU ARE APPLYING FOR THE SYSTEM WILL *ORGANIZATION NAME *CONTACT PERSON: *PHONE NUMBER *ORGANIZATION FMAIL ORG NAME CONTACT PERSON ORG EMAIL GENERATE A NEW CHECK ALL THAT APPLY FOR YOUR EVENT (OPTIONAL): *SELECT THE OUTSIDE CATERER: REQUEST FORM *Faculty/Staff/Student Restaurant Dine-In Going to cost over \$500 WITH THE AUTO-**POPULATED** You must contact the Student Center Operations Event Management team to confirm your space and notify of the catering exception. Call 215-204-7131 or email INFORMATION FOR Off-campus catered even YOU TO EDIT AND NOTE: brown bag luncheons, bake sales, and potlucks do not require a catering exception approval RESUBMIT *JUSTIFICATION FOR CATERING EXCEPTION REQUEST: *SELECT AN AUTHORIZED BUDGET UNIT We wanted to get soda for our event which isn't -- Select -provided by cherry and white. We already got approved for pizza, but we forgot to get the soda,

TEMPLE CES | Catering Exception System © CES TUTORIAL

Note: catering exceptions require written approval two weeks prior to the even

and wanted to add that on. We would pay for that with our club budget that we raised ourselves.

Request Form



DOWNILDAD FORM O CLONE REQUEST SP CLOSE



FREQUENTLY ASKED QUESTIONS

Questions	Answers
1. What is a catering exception form (CEF)?	The catering exception form must be completed if a department or student organization is hosting an event whose food/drink will NOT be provided by Temple's preferred catering company, Aramark/Cherry & White Catering.
2. How can I access the online version catering exception form?	Go to the <u>Catering Exception System</u> website and sign in using your Temple username and password.
3. How can I access the catering exception form if I am a group/organization outsid of Temple University?	A paper version of the exception form is available on the <u>Catering at Temple</u> website. Completed forms can be emailed to <u>catering.exception@temple.edu</u> or faxed to (215) 204-7193.
4. How much notice does Business Services require to review/approve a CEF?	At least two weeks prior to the event date.
5. How long does it take for an approval?	Approximately 1 to 3 days, depending on how quickly approvers review/approve each submission.
6. Is a CEF required for Bake Sales, Brown Bag Lunches, Donated Food, Pizzo Purchases or Potlucks?	No. A catering exception approval is not required.
7. What is a Certificate of Liability Insurance (COI)?	Under qualifying circumstances where any food product and/or alcohol are brought onto the university campus(es) by an outside caterer for meetings, events, conferences, seminars, etc., the off-campus caterer must provide a copy of their Certificate of Liability Insurance, which can be obtained directly from your caterer. The COI must reflect a minimum of \$1 million in liability coverage and it must list Temple University as an Additional Insured and Certificate Holder.
8. Do I need an exception approval and COI for an off-campus event using an off campus caterer?	Yes. Under qualifying circumstances, catered off-campus events do require a CEF and vendor COI. More information is available on the <u>Catering at Temple</u> website.
9. What qualifies as a catered off-campus event?	Events not hosted on Temple's domestic campuses that use a non-Aramark, third party caterer for food/alcohol purchases, with expenses to be reimbursed with university funds. NOTE: Please review Temple's <u>Travel and Expense Reimbursement Policy</u> (T&E) to determine if your event instead falls under the University T&E Policy.
10. How long is a COI on file at the Office of Business Services?	A COI expires according to the policy effective & expiration dates.
11. Can I complete one form for multiple dates of events?	We ask that you complete one form for each event date.



QUESTIONS?

Contact the Office of Business Services:

215-204-3121

catering.exception@temple.edu

