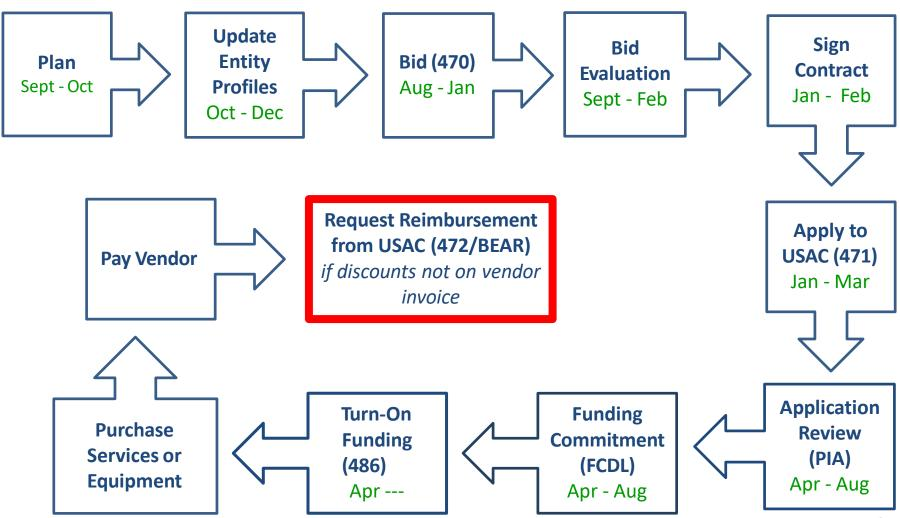
E-rate Form 472 "BEAR" Reimbursement Filing Guide FY 2021 & FY 2022



Julie Tritt Schell
PA E-rate Coordinator
jtschell@comcast.net
www.e-ratepa.org
July 2022

You are here in the E-rate process:



Purpose of the Form 472 "BEAR"

- If an applicant has not received discounted vendor invoices, they must file the Form 472 "BEAR" to seek reimbursement from USAC for the E-rate eligible amount
 - If the applicant received discounted bills, it is up to the vendor to submit the SPI
 Form (Service Provider Invoice) to USAC and no BEAR form can be filed
- The BEAR provides USAC with the total amount of E-rate eligible funding spent for an FRN and the system calculates reimbursement amount
 - Cannot be reimbursed <u>more</u> than your funding commitment cap
 - Can only be reimbursed for the eligible amount <u>spent</u>, multiplied by the approved discount
 - Cannot submit a request <u>up to</u> your cap if you did not spend that much
- BEARs for recurring services can be submitted monthly, quarterly, semiannually or annually
 - Most applicants submit a single BEAR after the funding year has ended
- BEARs for equipment or one-time services can be submitted after the equipment is received and paid for (or services have been rendered)
- A BEAR must be submitted for each different SPIN
 - Two FRNs with the same SPIN can be submitted on the same BEAR

When to File BEARs (latest date)

- BEARs are due within 120 days from the last day to receive service
 - FY 2021:
 - Recurring Services = October 28, 2022
 - Non-Recurring Services = January 28, 2023
 - FY 2022
 - Recurring Services = October 28, 2023
 - Non-Recurring Services = January 28, 2024
- If the BEAR cannot be submitted by this date, the applicant must submit an Invoice Deadline Extension Request (IDER) to USAC (in EPC) by the invoice deadline
 - One, 120-day extension will automatically be granted
 - No further extensions can be granted
 - FCC will not approve a late-submitted invoice or IDER request



When to File BEARs (earliest date)

Recurring Services

- BEARs may be filed on or after July 1 of the new funding year,
 but are typically filed after the funding year has ended
 - Note: Installation of recurring services may begin as early as January 1 (or contract signing date, whichever is later), prior to the funding year
 - However, actual services may not begin until July 1 and a BEAR cannot be submitted until after July 1

Non-Recurring Equipment Purchases

- Equipment may be purchased and installed as early as April 1 before the start of the July 1 start of the funding year
- BEARs may be filed on or after July 1, presuming the application was approved and Form 486 filed
 - Applicants that purchased equipment prior to July 1 and paid for the equipment in full will submit the BEAR shortly after July 1 to get reimbursed
 - Vendor invoices are permitted to be dated beginning April 1
 - BEAR date (columns 10 or 11) cannot be earlier than July 1, even if equipment was purchased between April 1 – June 30

File BEARs in One Portal

- BEARs must be filed in the BEAR system which is accessed via One Portal system
 - Log-in at: https://forms.universalservice.org/portal/login
 Select FCC Form 472 BEAR on this page:



FCC Form 472 (BEAR) - Applicants file an FCC Form 472 (Billed Entity Applicant Reimbursement (BEAR) Form) to request reimbursement from USAC for the discount amount of the eligible products or services that the applicant has received and paid for in full.

Emergency Connectivity Fund (ECF) - Emergency Connectivity Fund participants use the ECF Portal to submit applications for reimbursement and review notifications regarding their program activities.

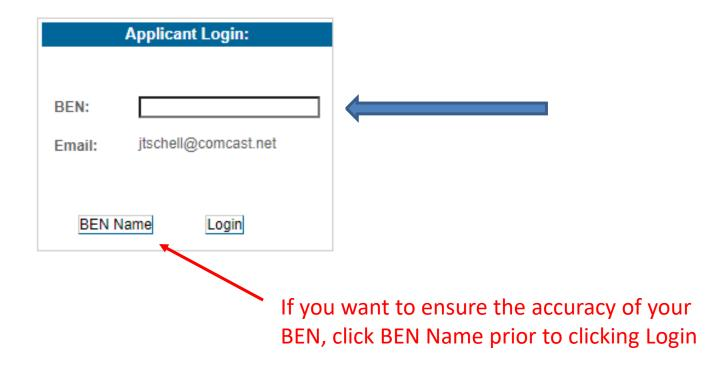
- If you don't see the BEAR link, it means you are not yet set up for BEAR access
- Simply complete the BEAR Access Template at: https://www.usac.org/erate/resources/forms/bear-form-access/ and then upload it into EPC by creating a Customer Service Case
 - USAC will e-mail your BEAR Access Approval within a few days
 - For a helpful guide on requesting BEAR Access, see: http://e-ratepa.org/wp- content/uploads/2014/03/Form-472-BEAR-Access-Request-Guide-1.pdf

Direct Deposit of BEAR Reimbursements

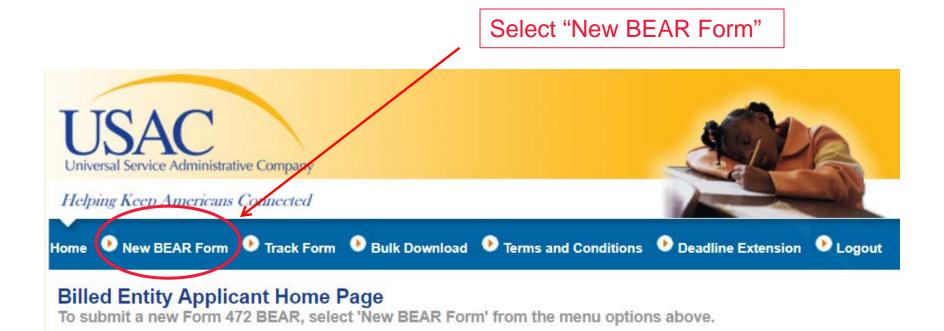
- All E-rate BEAR reimbursements are sent via Direct Deposit directly to the school or library's bank account
 - Payments are made directly from U.S. Treasury via electronic transfers to the applicant's bank account
 - Vendors are not involved with the flow of BEAR payments
- Applicants must have a USAC-approved Form 498 prior to filing the BEAR
 - Form 498 identifies the bank and account information where the BEAR reimbursements should be electronically deposited
 - To determine if you have an approved Form 498, log into the Online BEAR System, and if a Form 498 ID doesn't appear in the form, it means you don't have an approved 498 on file with USAC.
 - If you don't have access to the BEAR System yet and want to see if you have an approved 498, log into EPC > Records > Form 498s > Click on 498 if one is showing to see the Status. If no 498 is showing, then there isn't one on file with USAC.
- To update the Form 498 with new banking information:
 Log into EPC > Records > Form 498 > Related Actions > Modify Form 498

Let's File a Form 472 BEAR

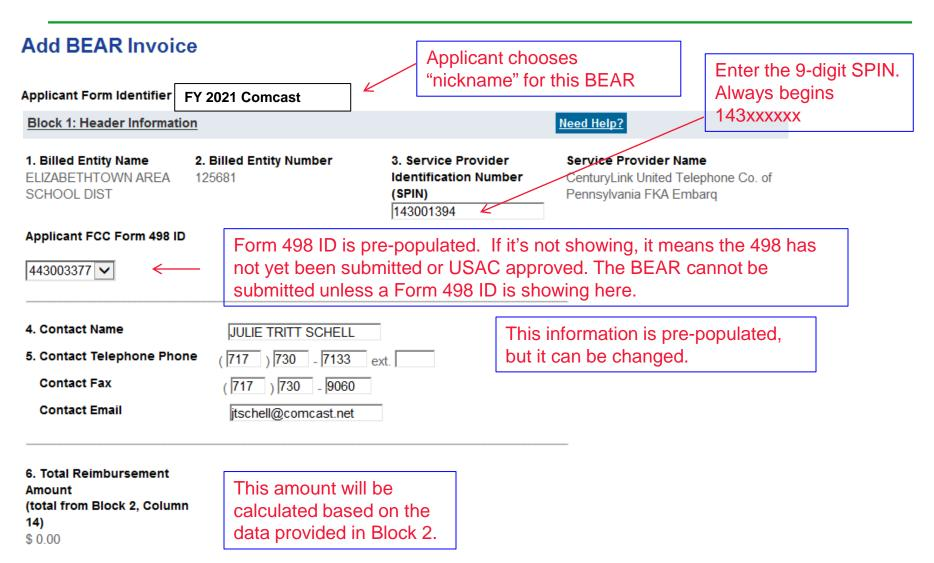
- Next, enter your organization's E-rate Billed Entity Number (BEN)
- This is often a 6-digit number that begins 125xxx or 126xxx
- Locate this number on any USAC correspondence



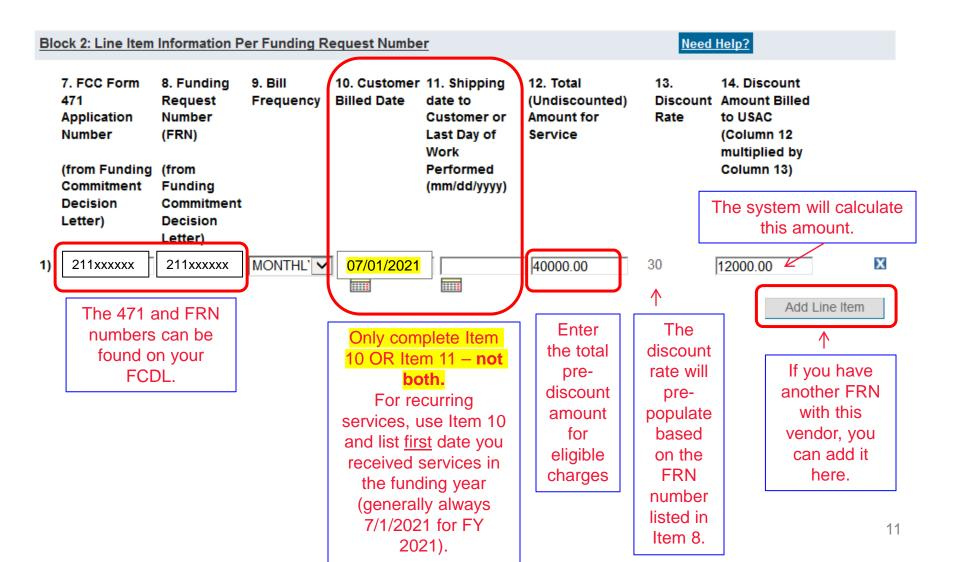
How to Start a BEAR



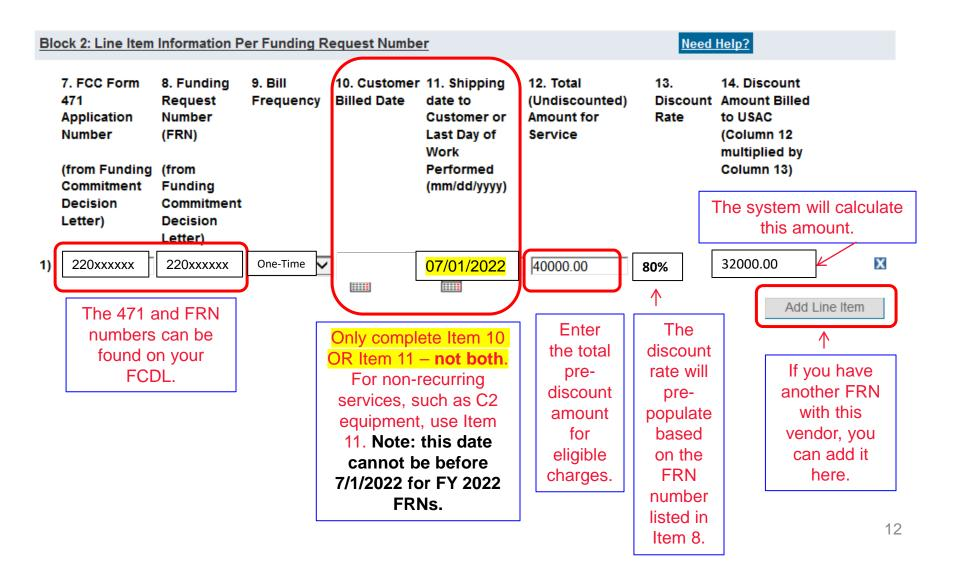
Block 1: Contact, SPIN, 498ID



Block 2: FY 2021 Recurring FRN



Block 2: FY 2022 Non-Recurring FRN



Block 3: Certifications

Click on each certification box.

Block 3: Billed Entity Certification

Need Help?

I declare under penalty of perjury that the foregoing is true and correct and that I am authorized to submit this Billed Entity Applicant Reimbursement Form on behalf of the eligible schools, libraries, or consortia of those entities represented on this Form, and I certify to the best of my knowledge, information and belief, as follows:

- ✓ A. The discount amounts listed in this Billed Entity Applicant Reimbursement Form represent charges for eligible services and/or equipment delivered to and used by eligible schools, libraries, or consortia of those entities for educational purposes, on or after the service start date reported on the associated FCC Form 486.
- ✔ B. The discount amounts listed in this Billed Entity Applicant Reimbursement Form were already billed by the Service Provider and paid for by the Billed Entity Applicant on behalf of eligible schools, libraries, and consortia of those entities.
- ▼ C. The discount amounts listed in this Billed Entity Applicant Reimbursement Form are for eligible services and/or equipment approved by the Fund Administrator pursuant to a Funding Commitment Decision Letter (FCDL).
- D. I acknowledge that I may be audited pursuant to this application and will retain for at least 10 years (or whatever retention period is required by the rules in effect at the time of this certification), after the latter of the last day of the applicable funding year or the service delivery deadline for the funding request any and all records that I rely upon to complete this form.
- ✓ E. I certify that, in addition to the foregoing, this Billed Entity Applicant is in compliance with the rules and orders governing the schools and libraries universal service support program, and I acknowledge that failure to be in compliance and remain in compliance with those rules and orders may result in the denial of discount funding and/or cancellation of funding commitments. I acknowledge that failure to comply with the rules and orders governing the schools and libraries universal service support program could result in civil or criminal prosecution by law enforcement authorities.

Block 3: Signatory Data/Submit

Click the "signature" certification box.

Contact Information for Billed Entity Authorized Person:

15. Signature 🗸

By logging into your account using your PIN, checking this box, and clicking the "certify" button at the end of the form, you have electronically signed the form. You are reminded that an electronic signature is the same as a handwritten signature on the form. To see a copy of the Terms and Conditions to which you previously agreed, please click on the "Terms and Conditions" menu above.

16. Date 7/14/2021

This information is prepulated, but can be changed.

17. Name	George Mystic
18. Title/Positic	n BUSINESS MANAGER
20. Address 1	600 EAST HIGH STREET
Address 2	
City	ELIZABETHTOWN
State	PA
Zip Code	17022 -

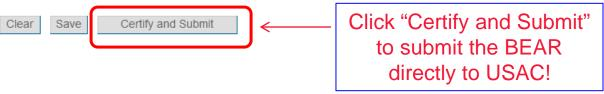
19. Phone Number

19a. Fax Number

19b. Email

19c. Name of Authorized Person's Employer This information must be manually entered.

An agency may not conduct or sponsor, and a person is not required to respond to, a collection of information unless it displays a currently valid OMB control number.



What Happens Next?

- After the BEAR is submitted, it is transmitted directly to USAC
 - Vendors no longer approve BEARs
- USAC may review and ask for additional information or copies of invoices/cancelled checks
- After approved, funding is automatically transferred into the bank account listed on the Form 498
 - Reimbursements no longer flow through the vendors
- BEAR Remittance Statements sent to Form 486 contact and Remittance Contact (listed on the 498)
- Applicants could potentially receive BEAR reimbursements within 2-3 days of BEAR submission
 - Category 2 BEARs often are asked for copies of vendor invoices to substantiate charges

BEAR Remittance E-mail Sample

Email Subject line: "Your E-Rate Program Remittance Statement"



Helping Keep Americans Connected | www.usac.org

SCHOOLS AND LIBRARIES BEAR PROGRAM REMITTANCE STATEMENT AS OF MONTH DAY, YEAR

Attn: Applicant Remittance Contact Person Applicant Payee Name

RE: FCC Form 498 ID 443XXXXXX

This notice provides an explanation of your entity's Billed Entity Applicant Reimbursement (BEAR) payment for the following invoices.

		Approved
Document Date	SPIN SP Name FRN Work Order Number Applicant Name: XXXXXXXXXXXXXX; SLD Invoice Number: XXXXXXXXX;BEAR_Letter Date: MM/DD/YYY; Line Item Detail Number: XXXXXXX;Amount_Requested: XXXXX XX;	\$100.00
Document Date	SPIN SP Name FRN Work Order Number Applicant Name: XXXXXXXXXXXXX; SLD Invoice Number: XXXXXXXX;BEAR_Letter Date: MM/DD/YYY; Line Item Detail Number: XXXXXXX;Amount_Requested: XXXXXXXX;	\$100.00
Total Approved	Disbursement	<u>\$200.00</u>
Total Actual Dis	bursement:	\$200.00

\$0-Funded BEARs

- If your BEAR approval letter lists \$0 as the disbursement amount, you must do one of the following:
 - If the invoice deadline has not passed, resubmit the BEAR with the accurate information
 - If you are unsure what was inaccurate on the BEAR, call CSB at 888-203-8100 and ask
 - The most common reason a BEAR is \$0-funded is due to an inaccurate date listed in Item 10
 - 2) If the invoice deadline HAS passed, submit an appeal to USAC (in EPC) within 60 days of the BEAR letter, requesting an additional 30 days to submit the corrected BEAR

Funding Request Report | FCC Form 470 | FCC Form 471 | FCC Form 486 | Appeal | Manage My Organization | USAC Website | Contact Us | Help